

Master of Science in figures

As of April 2024

Students





MSc in Business Administration

71%

Proportion of women

21.8%

Share of international students

29...

Proportion of men

28.6 years

Average age at graduation

MSc in Banking and Finance

26%

Proportion of women

27.5%

Share of international students

74%

Proportion of men

27.8 years

Average age at graduation

Median salary

Median salary in CHF (one year after graduation 2022/2023) of Master's students at Lucerne School of Business.

MSc in International Financial Management

49%

Proportion of women

45.6%

Share of international students

51% Proportion of men

21

Average age at graduation

MSc in Applied Information and Data Science

37%

Proportion of women

17.0%

Share of international students

63%

Proportion of men

31.3 years
Average age
at graduation

MSc in Real Estate

33%

Proportion of women

20

Share of international students

67%

Proportion of men

27.8 years
Average age
at graduation

Master of Science

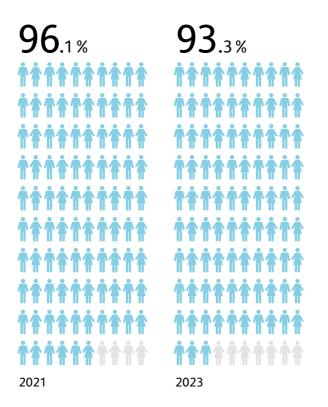
100'000

No figures are available yet for the MSc in Business Psychology, which was launched in 2024.

Business

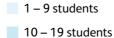
Employment rate among economically active persons

Of graduates seeking employment, the following proportion succeeded within one year (employment rate as defined by the International Labour Organisation ILO).



Origin

Origin of students Master of Science in 2024.

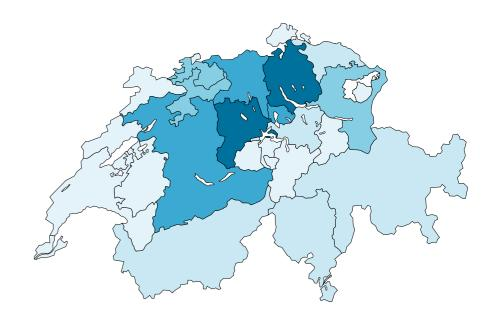


20 – 39 students

40 – 100 students

100 + students

197 International students, Including Principality of Liechtenstein.



FH Zentralschweiz